# The XAS 400–150, XAS 400–200 compressor range with PACE technology

John Deere high performance engine (365-410 cfm)



## **Standard features**

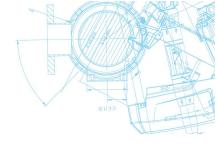
The Atlas Copco XAS 400 range is a single-stage, oil-injected, rotary screw type air compressor, powered by a liquid-cooled, four-cylinder turbocharged T4F diesel engine.

The unit consists of an air end, diesel engine (with exhaust after treatment requiring no active regeneration due to no presence of DPF), cooling circuit, air/oil separation and PACE control systems - all enclosed within a sound dampening HardHat<sup>™</sup> enclosure.

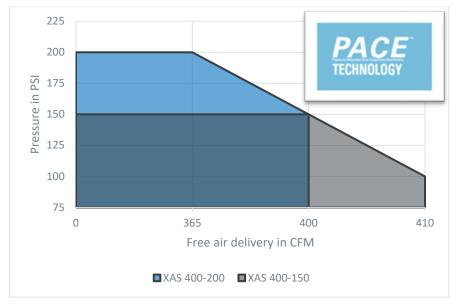
Factory and locally installed options are available including a range of undercarriages.

The design focus is overall product quality, extended service intervals, user friendliness, ease of serviceability, and economical operation to ensure best in class cost of ownership.





## **Pressure and Flow**



## Available models

XAS 400 – 150 PACE XAS 400 – 200 PACE single stage – 100 to 150 psi – John Deere engine single stage – 150 to 200 psi – John Deere engine

Features	Benefits
• John Deere T4F engine	<ul> <li>Meets all current T4F emission regulations.</li> <li>Integrated exhaust aftertreatment makes T4F integration easy and using the latest technology available in the market, it's possible to meet T4F standards with no DPF so there is no need for regeneration since particulate does not accumulate in the DOC/SCR parts.</li> <li>5 Year extended warranty from factory on John Deere Engine (must be registered with John Deere to qualify).</li> </ul>
Atlas Copco Controller XC2003 PACE     Pressure Adjusted through Cognitive Electronics	<ul> <li>Proven controller for easy operation and diagnostics of the compressor and engine.</li> <li>Allows operator to view compressor parameters including: Pressure settings, reading engine codes, two programmable service timers, all temperatures and pressure of compressor, fuel levels and consumptions, and load/unload compressor.</li> </ul>
Low Fuel Shutdown	<ul> <li>Reduces downtime on site when operator runs out of fuel as there is no longer a need to "re-prime" the fuel system.</li> </ul>
Heavy Duty Single Axle Trailer w/15" tires	<ul> <li>Well balanced for safer towing or moving around site</li> <li>High ground clearance for rough site and road conditions</li> </ul>
<ul> <li>HardHat<sup>™</sup> enclosure</li> </ul>	<ul> <li>Heavy ¼" double wall polyethylene enclosure</li> <li>Dent and UV Resistant</li> <li>Keeps looking new for longer and adds to resale value</li> </ul>
Cold Weather Package	<ul> <li>Features required for reliable cold weather operation. Including: synthetic compressor oil (Paroil S) and block heater.</li> </ul>
• 110% Spillage Free Containment Frame	Protects environment from spill/leaks, avoids costly clean up
New Oil Separator Tank design	<ul> <li>Filter surface increased from 2000 to 2450 cm<sup>2</sup></li> <li>Easy to service with extended service intervals for the compressor oil system: 1500 h or 2 years</li> </ul>



Options	Benefits
Aftercooler, water separator with UD filters	<ul> <li>Provides cool, dry, clean air for applications where instrument quality air is required.</li> </ul>
• SKID	<ul> <li>Perfect for OEM applications, can easily be installed on customer trailer</li> </ul>
• FleetLink	<ul> <li>With FleetLink, you'll have the latest information concerning your fleet's performance at hand. Anytime, Anywhere. Track and Monitor fleet performance and utilization. Detect service needs. Monitor fuel and DEF consumption</li> </ul>
Fork Lift Slots	• To be safely maneuvered with fork lift.
External Toolbox	Safely and securely store your tools
Hose Reel	Conveniently store your hoses on the compressor tongue.
Battery cut off switch	<ul> <li>Extend your battery life time by stopping residual draw from the battery when machine not used.</li> </ul>

#### **Technical Data**

Compressor		XAS 400-	-150 PACE	XAS 400-2	200 PACE
Actual free air delivery <sup>1</sup> (FAD, without aftercooler)	Cfm	410	400	400	365
Normal effective working pressure	Psi	100	150	150	200
Minimum working pressure	Psi	7	/2	7	2
Max. sound pressure level @ 23' (7m) at normal working speed & pressure <sup>2</sup>	dB(a)	7	76	7	6
Compression Stages			1	1	L
Air Receiver Capacity	US Gal (L)	11 (41.6)		11 (41.6)	
Compressor oil capacity	US Gal (L)	6.7 (25.4)		6.3 (2	25.4)
Approximate air outlet temperature (not aftercooled)	°F (°C)	200 (93)		200 (93)	
Air Compressor outlets		2 x ¾" & 1 x 1 ½"		2 x ¾" & 1 x 1 ½"	
Max. ambient temperature (at sea level) <sup>3</sup>	°F (°C)	122 (50)		122 (50)	
Maximum altitude	Ft (m)	TBD		TE	BD
Minimum starting temperature (cold weather)	°F (°C)	-13 (-25)		-13 (-25)	

Engine	John Deere	4045EWL		4045EWL		
Emissions Regulation	US EPA Tier	T4F		T4F		
Output at rated speed (2200 rpm)	HP	14	48	1	148	
Number of cylinders		4	1		4	
Aspiration		Turboo	harged	Turboo	charged	
Displacement	cu in (L)	269	(4.5)	269	(4.5)	
Engine speed (Unloaded)	Rpm	15	00	15	1500	
Engine speed (Maximum loaded)	Rpm	22	00	2200		
Engine oil capacity	US Gal (L)	5.4 (20.4)		5.4 (20.4)		
Engine oil required		Low Ash Oil per AP		API CJ-4, ACEA C9		
Engine coolant capacity	US Gal (L)	5.6 (21.3)		6.25	(23.6)	
Fuel tank capacity	US Gal (L)	52 (197)		52 (	197)	
Fuel consumption at 0% load	Gal/Hr (L/Hr)	2 (7.6)	3 (11.4)	3 (11.4)	4 (15.1)	
Fuel consumption at 100% load	Gal/Hr (L/Hr)	6 (22.7)	7 (26.5)	7 (26.5)	7 (26.5)	
DEF tank capacity	US Gal (L)	5 (18.9)		5 (1	.8.9)	
DEF consumption at 100% load	Gal/Hr (L/Hr)	0.33 (1,25)		0.33	(1,25)	
Battery Capacity (Cold Cranking Amps <sup>4</sup> )	A	1150		11	.50	

1 According to ISO 1217 ed.3 1996 annex D

2 Measured in accordance with ISO 2151 under free field conditions @ 7m distance

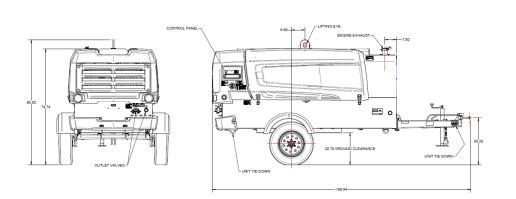
3 Consult Atlas Copco for proper de-rating instructions for operation beyond ambient limitations

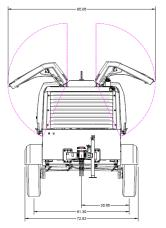
4 According to DIN 72311



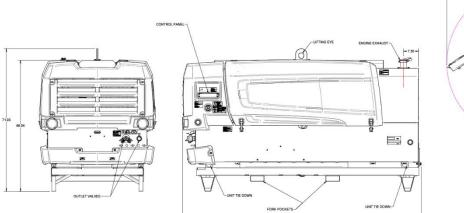
## Dimensions

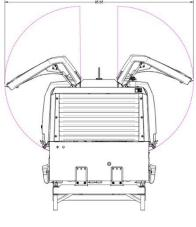
**Trailer mounted** 





## Support mounted





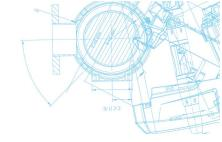
## Weight (Wet - Ready-to-operate)

		XAS 400–150 PACE	XAS 400-200 PACE
Trailer mounted	lb (Kg)	4700 (2132)	4700 (2132)
Support mounted	lb (Kg)	4685 (2025)	4685 (2025)

### Dimensions

		XAS 400–150 PACE	XAS 400-200 PACE
Trailer mounted (Inches)	L x W x H	167 x 72.8 x 80.6	167 x 72.8 x 80.6
Support mounted (Inches)	L x W x H	120.5x58.6x72	120.5x58.6x72





## **Principle Data**

#### **New Design Vessel**

- Filter surface increased from 2000 to 2450 cm<sup>2</sup>
- Easy to service:
  - No sensors, valves, hoses at vessel lid
  - Low weight vessel lid
  - No need to dismount scavenge line
  - Bolt at top of OSE ensures proper grounding and firm connection
  - Handle integrated in top plate of OSE
  - Springs at bottom of OSE for grounding

#### **Compressor Element**

The quality of a compressor can be measured through the reliability, efficiency and durability of the compressor element used. Through decades of expertise in the design of compressor elements, Atlas Copco remains a world leader in designing the most efficient and reliable compressors on the market. With air-end efficiency, maintenance intervals are extended and fuel consumption is reduced.

The XAS 400 range compressor utilizes Atlas Copco's C106 element and is driven from the diesel engine through a gear box with a rubber disc coupler.

The compressor system comes with Atlas Copco ParOil compressor oil. The oil cooler comes equipped with a standard thermostatic by-pass valve for superior cold weather lubrication.

#### **Air/Oil Separator**

Air and oil separation is achieved through a centrifugal oil separator combined with a filter element. Separators are available in ASME/CRN approved versions and are stamped accordingly.

Designed for a higher maximum working pressure, the separator is equipped with a sealed high pressure safety relief valve, minimum pressure valve, automatic blow-down valve, and pressure regulator.

Air/Oil Separator Tank:			
Volume	11 US Gal / 42 L		
Certifications	ASME / CRN		
MAWP	261psi @ 266°F		

#### **Cooling System**

The cooling system consists of integrated side-by-side aluminium oil cooler with axial fan to ensure optimum cooling. The cooling system is suitably designed for continuous operation in ambient conditions up to 125°F, with canopy door closed for the XAS 400 range.



#### **Compressor Regulating System**

The compressor regulating system consists of an air filter, air receiver/oil separator, compressor element, unloader assembly with unloader valve, blow down valve and loading valve.

Economic power consumption is assured by the fully automatic 100% step-less speed regulator that adapts engine speed to air demand.

#### **Discharge Outlets**

Compressed air is available from (2) 3/4'' claw type (Chicago) outlet valves (XAS 400-150 PACE version only) and (1)  $1 \frac{1}{2}''$  NPT valve.

## Engine

#### John Deere 4045EWL

John Deere 4045EWL T4F turbo charged four-cylinder, liquid-cooled diesel engine provides ample power to operate the compressor continuously at full-load.

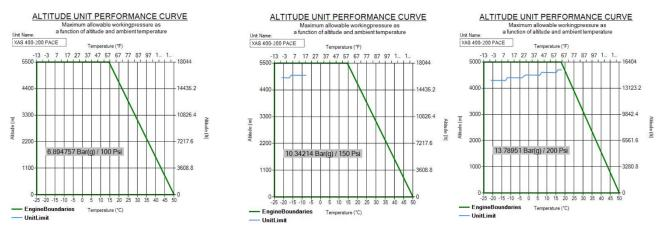
Meets all US EPA and Environment Canada exhaust legislations with Final Tier 4 compliance.

The US EPA engine family is "EJDXL04.5315" and rated at 148hp at 2200 rpm, in accordance to SAE Standard.

Engine starting capacity at -13°F (-25°C) without the addition of cold start options.

The 52Gal (192L) fuel tank enables operation for over 8 hours at full load and comes standard with a low fuel shutdown at 6%.

#### **Altitude Curve TBD**



#### **Emissions Treatment**

The John Deere 4045EWL after treatment consists of a Diesel Oxidization Catalyst (DOC), Selective Catalytic Reduction (SCR). The SCR utilizes the temperature of the exhaust to passively regenerate during normal use eliminate (subliminate) DEF deposits. Sublimination is lower temperature and shorter duration than a typical regeneration used for a standard DPF and is done passively.



## **Electrical System**

The **XAS 400 range** is equipped with a 12 Volt negative ground electrical starting system.

#### Instrumentation

The instrument control panel is located on the back, of the compressor canopy with easy access.

Standard instrument package includes fully diagnostic ECU controller with large 3.5" display. The intuitive Atlas Copco XC2003 controller is easy to operate with all functions conveniently at your fingertips. The controller also manages the engine ECU operating system, and a number of safety warnings, shut downs on various parameters (listed below) and full digital pressure control with PACE.

#### **XC2003 Controller Functionality:**

- Displayed while running
- Hours
- Fuel level
- RPM
- Outlet pressure
- Compressor measurements displayed
- Running hours
- Fuel level
- Clock
- Battery voltage
- Running hours
- Regulating pressure
- Emergency stop count
- Average fuel consumption
- Minor and major service counters in hours and days
- Warnings and Shutdowns
- High temperature engine coolant
- High temperature compressor oil
- Engine oil pressure
- Low fuel level
- Low coolant
- Settings
- Reset service timers
- Diagnostics for engine ECU
- Language settings
- Unit of measure changes
- Electronic pressure adjustment (PACE)
- Presetting two (high/low) pressure settings

## Bodywork

HardHat<sup>™</sup>: Our HardHat<sup>™</sup> version comes standard with dual wall, 0.2" thick, Polyethylene material providing superior corrosion, and UV protection against fading and discoloration. As well as unmatched dent and damage resistance. The canopy is sound attenuated to meet the most current legal noise requirements. A clamshell style hood offers easy service access to all components.

Atlas Copco


- Operational Buttons
- Start and stop of the unit
- View measurements, settings and alarms
- Multi position cursor to navigate menus
- PACE digital pressure control
- Engine measurements displayed
- Current fuel rate
- Engine coolant temperature
- Engine oil pressure
- Engine RPM
- Alarms
- View current & historical alarms present
- History of last 20 alarms and events with time and date stamps
- DM1 & DM2: View current engine codes (SPN/FMI)



## Undercarriage

The **XAS 400 range** is available with two undercarriage alternatives, providing utmost flexibility in installation or towing requirements.

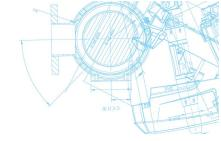
- Single axle trailer setup with:
  - DOT approved light package
  - Adjustable height pintle hitch (3" lunette)
  - 5,200 lbs torsional axle
  - 15" Rims w/ ST225/75D15 8 Ply Tires (weight rating 2,540 lbs @ 65psi)
  - Electric trailer brakes as standard (with 7 pin flat blade connector)
  - 750lbs jack leg stand
  - Tongue weight 485 lbs



Constants	Value	Units
Distance from Axle to Jack Stand	97.34	inches
Distance from Jack Stand to Option	17.29	inches
Distance from Option to Axle	80.05	inches
Standard Jack Stand Load	485.00	pounds

Options	Weight of reel or box	Weight of base	Total weight	Moment at stand	Additional load at stand	Total load at stand
Units	pounds	pounds	pounds	in*pounds	pounds	pounds
Hose Reel 50'	41.00	22.68	63.68	5097.71	52.37	537.37
Hose Reel 50' Double	82.00	22.68	104.68	8379.69	86.09	571.09
Hose Reel 100'	46.00	34.70	80.70	6459.89	66.37	551.37
Hose Reel 100' Double	92.00	34.70	126.70	10142.11	104.20	589.20
Tool Box	109.41	34.70	144.11	11536.10	118.52	603.52





## **Undercarriage Options**

- Support Mounted (skid)
- Loose Ball Coupling 2" or 2.5/16"
- OSHA ¾" Valves
- Fork Lift Pockets
- Jockey Wheel
- Hose reel
  - 50 ft. single live hose reel
  - 100 ft. single live hose reel
  - 50 ft. dual live hose reel
  - 100 ft. single live hose reel

## **Manufacturing & Environmental Standards**

The 400 Series JD T4F is manufactured following stringent ISO 9001 regulations, and a fully implemented Environmental Management System fulfilling ISO 14001 requirements.

Attention has been given to ensure minimum negative impact to the environment.

The 400 Series JD T4F meets all current EPA and Environment Canada exhaust and noise emission directives.

## **Supplied Documentation**

The unit is delivered with documentation regarding:

- Hard copies of the Atlas Copco Operators Safety and Instruction Manual, John Deere Engine Manual and Parts book, as well as electronic copies, available upon request.
- Warranty Registration card for John Deere Engine and Atlas Copco Compressor (Unit must be registered upon receipt).
- Test certificate for air delivery pressure and capacity, acc. ISO 1217 (Upon request only).
- Certificate for air/oil separator vessel and safety valve approval, ASME (Upon request only).



## Warranty Coverage

John Deere Engine: John Deere Diesel engines are warranted to be free from defects with regard to materials and workmanship for the period of twelve (12) months from the date of initial start-up, prior to the accumulation of 2000 running hours. All John Deere powered air compressors are subject to a 5 year (5,000hr) limited extended warranty. The extended warranty must be registered with John Deere by the original purchaser, at time of purchase, in order to qualify. Please see John Deere's air compressor extended warranty terms, conditions and further details.

**Atlas Copco Compressor:** Warrantied to be free from defects with regard to material and workmanship for the period of eighteen (18) months from date of shipment from the factory, or twelve (12) months from date of initial start-up, whichever occurs first, without limitation of running hours.

Air compressor element assemblies used in Atlas Copco portable air compressors, is warranted to be free from defects with regard to materials and workmanship for the period of thirty (30) months from date of shipment from the factory, or twenty-four (24) months from date of initial start-up, whichever occurs first, without limitation of running hours. Atlas Copco service kits including parts and oils (PAR Oil's) must be used to maintain warranty. Failure to register warranty upon initial start-up may cause warranty claim delays or rejection of claims.

PRODUCT: Portable Compressors	EXTENDED WARRANTY PERIOD*: 24 months from date of end of initial standard warranty term. For the compressor's air system **, the warranty period is an additional 96 months from the end of the 24 month extended warranty term. For the engine, see Footnote 1 below.			
* Requirements for Extended Warranty;				
<ul> <li>Service maintenance must be completed according to published intervals while utilizing genuine Atlas Copco/Chicago</li> <li>Pneumatic/American Pneumatic Tool parts and lubricants. Record of such maintenance must be entered onto Machines</li> </ul>				

- Online for the specific serial number and include all required information including date service performed, service interval performed, and part numbers used.
- Oil sample (engine or compressor) to be taken at any time of failure and available upon request Oil sample kit part number 9753300442 available for purchase
- Unit must be available for onsite inspection by a representative of Power Technique North America if required
- Unit must be available for transport to a Power Technique North America service center location if required
   Failed components must be retained and available for return and inspection if required

\*\* Air end system component exclusions: Electrical components (i.e. Sensors, wiring), Perishable items (i.e. Rubber, plastics), Wear and air regulation items (i.e. Check valves, couplings)

Note: End users are authorized to complete the required preventative maintenance utilizing genuine parts and lubricants purchased from an authorized dealer. Service maintenance recorded into Machines Online are to be completed by the authorized dealer where products purchased or another authorized dealer after providing proof of purchase for genuine parts and fluids utilized..

Note: Equipment/machinery/components/Accessories/parts/items sold by SELLER but not manufactured by SELLER or an affiliate (including but not limited to a Product's engine, alternator, tires, battery, carrier, electrical equipment, and hydraulic transmission, if applicable) are not warranted by SELLER and shall carry whatever warranty (if any) which the manufacturer has conveyed to SELLER to the extent it can be passed on to the purchaser.

